CS11-747 Neural Networks for NLP Why is word2vec so fast? Efficiency tricks for neural nets

Taylor Berg-Kirkpatrick



Carnegie Mellon University

Language Technologies Institute

Site https://phontron.com/class/nn4nlp2017/

Glamorous Life of an Al Scientist

Perception



Reality

```
neubig@itachi:~$ python nn-lm.py
[dynet] random seed: 3454201866
[dynet] allocating memory: 512MB
[dynet] memory allocation done.
--finished 500 sentences
--finished 1000 sentences
--finished 1500 sentences
--finished 2000 sentences
--finished 2500 sentences
--finished 3000 sentences
--finished 3500 sentences
--finished 4000 sentences
```

Waiting....

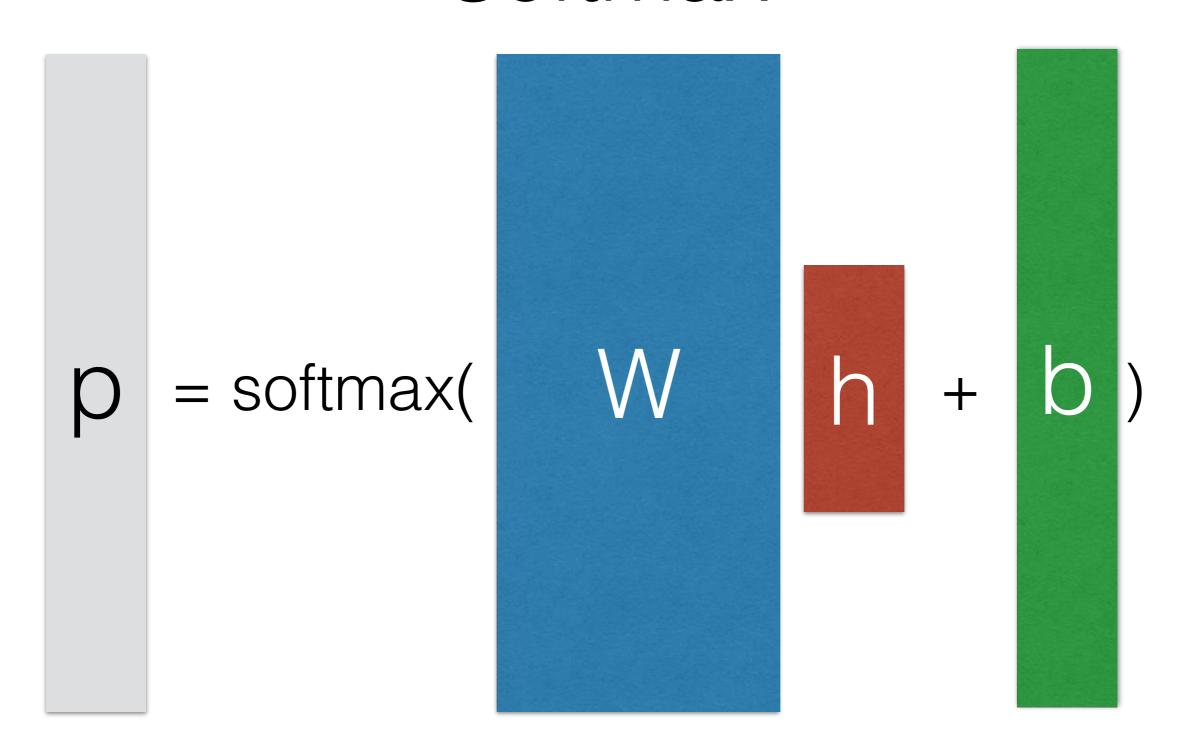
Photo Credit: Antoine Miech @ Twitter

Why are Neural Networks Slow and What Can we Do?

- Big operations, especially for softmaxes over large vocabularies
 - → Approximate operations or use GPUs
- GPUs love big operations, but hate doing lots of them
 - → Reduce the number of operations through optimized implementations or batching
- Our networks are big, our data sets are big
 - → Use parallelism to process many data at once

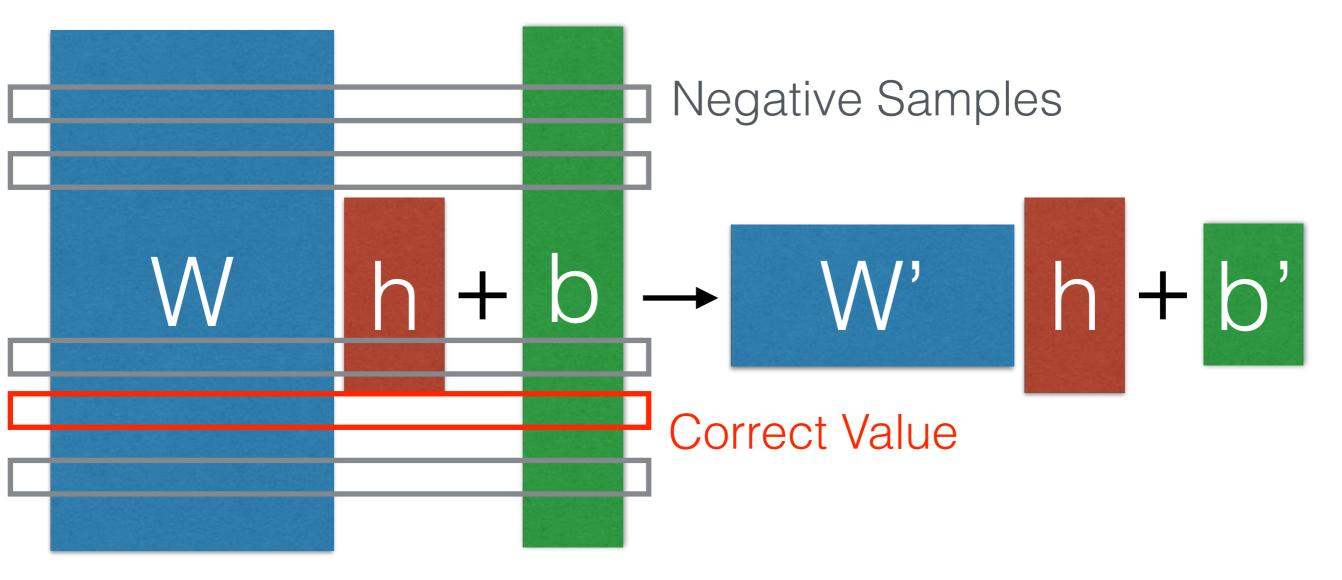
Sampling-based Softmax Approximations

A Visual Example of the Softmax



Sampling-based Approximations

Calculate the denominator over a subset



Sample negative examples according to distribution q

Softmax

 Convert scores into probabilities by taking the exponent and normalizing (softmax)

$$P(x_i \mid \boldsymbol{h}_i) = \frac{e^{s(x_i \mid \boldsymbol{h}_i)}}{\sum_{\tilde{x}_i} e^{s(\tilde{x}_i \mid \boldsymbol{h}_i)}}$$

This is expensive, would like to approximate

$$Z(\boldsymbol{h}_i) = \sum_{\tilde{x}_i} e^{s(\tilde{x}_i|\boldsymbol{h}_i)}$$

Importance Sampling

(Bengio and Senecal 2003)

- Sampling is a way to approximate a distribution we cannot calculate exactly
- Basic idea: sample from arbitrary distribution Q (uniform/unigram), then re-weight with e^s/Q to approximate denominator

$$Z(\boldsymbol{h}_i) \approx \frac{1}{N} \sum_{\tilde{x}_i \sim Q(\cdot | \boldsymbol{h}_i)} \frac{e^{s(\tilde{x}_i | \boldsymbol{h}_i)}}{Q(\tilde{x}_i | \boldsymbol{h}_i)}$$

This is a biased estimator (esp. when N is small)

Noise Contrastive Estimation (Mnih & Teh 2012)

 Basic idea: Try to guess whether it is a true sample or one of N random noise samples. Prob. of true:

$$P(d = 1 \mid x_i, \boldsymbol{h}_i) = \frac{P(x_i \mid \boldsymbol{h}_i)}{P(x_i \mid \boldsymbol{h}_i) + N * Q(x_i \mid \boldsymbol{h}_i)}$$

Optimize the probability of guessing correctly:

$$\mathbb{E}_P[\log P(d=1\mid x_i, \boldsymbol{h}_i)] + N * \mathbb{E}_Q[\log P(d=0\mid x_i, \boldsymbol{h}_i)]$$

During training, approx. with unnormalized prob.

$$\tilde{P}(x_i \mid \boldsymbol{h}_i) = P(x_i \mid \boldsymbol{h}_i)/e^{c_{\boldsymbol{h}_i}}$$
 (set $^{c}\boldsymbol{h}_i = 0$)

Simple Negative Sampling (Mikolov 2012)

- Used in word2vec
- Basically, sample one positive k negative examples, calculate the log probabilities

$$P(d = 1 \mid x_i, \mathbf{h}_i) = \frac{P(x_i \mid \mathbf{h}_i)}{P(x_i \mid \mathbf{h}_i) + 1}$$

 Similar to NCE, but biased when k != |V| or Q is not uniform

Mini-batching Negative Sampling

- Creating and arranging memory on the is expensive, especially on the GPU
- Simple solution: select the same negative samples for each minibatch
- (See Zoph et al. 2015 for details)

Let's Try it Out!

wordemb-negativesampling.py

Structure-based Softmax Approximations

Structure-based Approximations

- We can also change the structure of the softmax to be more efficiently calculable
 - Class-based softmax
 - Hierarchical softmax
 - Binary codes

Class-based Softmax (Goodman 2001)

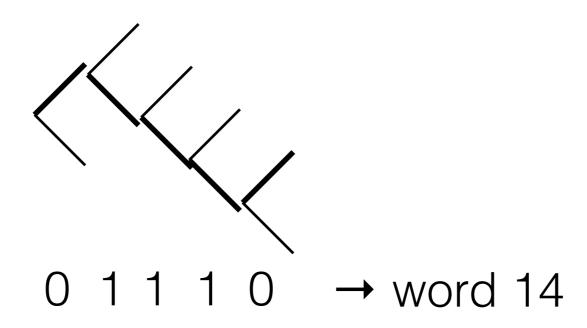
- Assign each word to a class
- Predict class first, then word given class

Quiz: What is the computational complexity?

Hierarchical Softmax

(Morin and Bengio 2005)

Create a tree-structure where we make one decision at every node

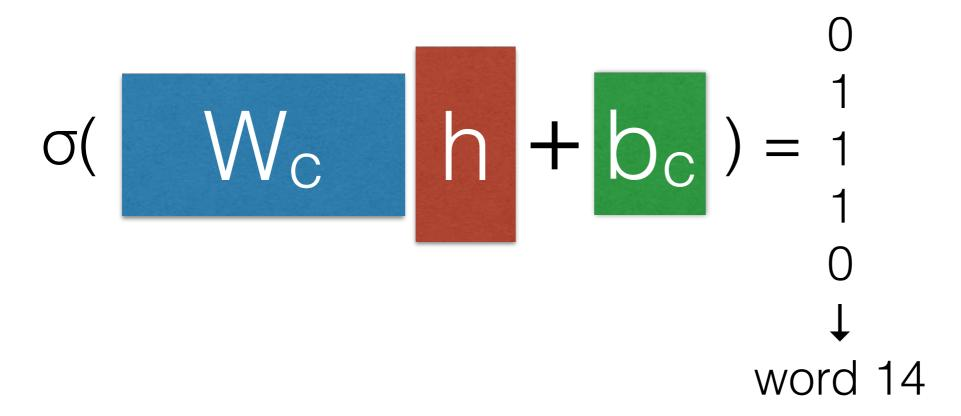


Quiz: What is the computational complexity?

Binary Code Prediction

(Dietterich and Bakiri 1995, Oda et al. 2017)

Choose all bits in a single prediction



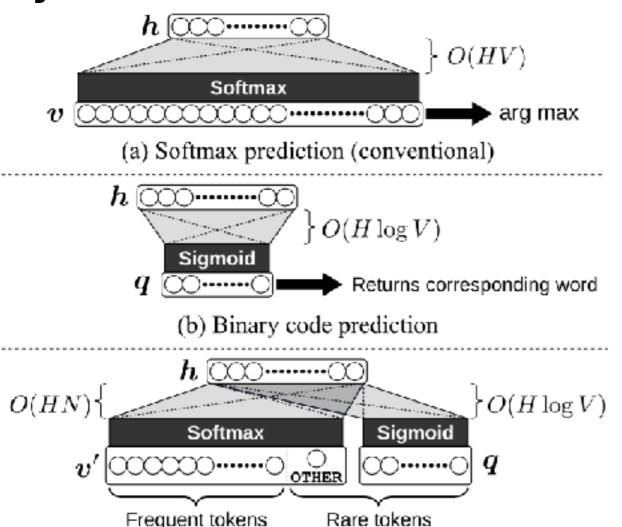
Simpler to implement and fast on GPU

Let's Try it Out!

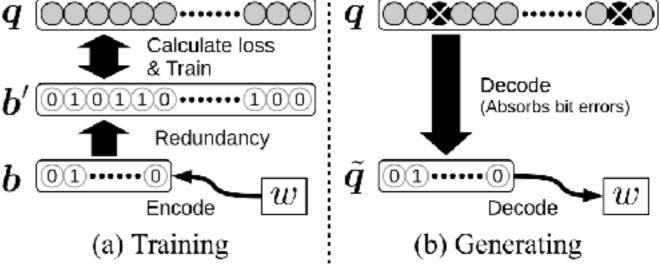
wordemb-binary-code.py

Two Improvement to Binary Code Prediction

Hybrid Model



Error Correcting Codes



(c) Hybrid prediction (softmax & binary code)

Parallelism in Computation Graphs

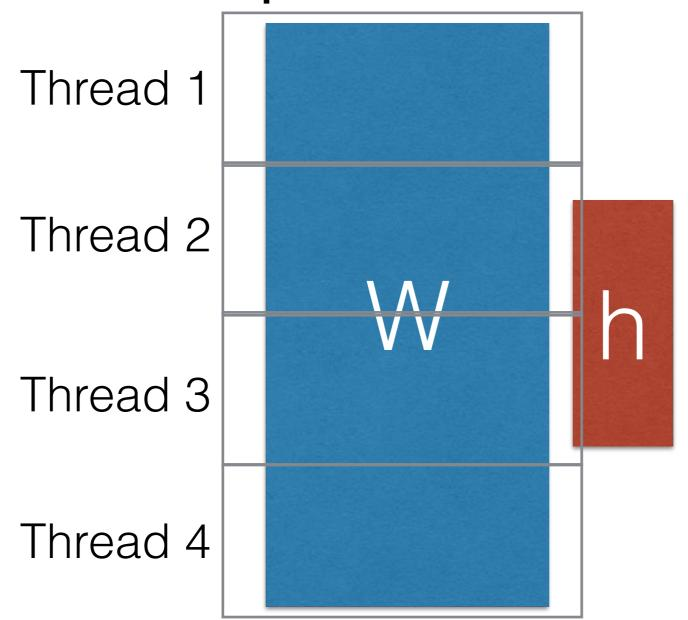
Three Types of Parallelism

- Within-operation parallelism
- Operation-wise parallelism
- Example-wise parallelism

Model parallelism

} Data parallelism

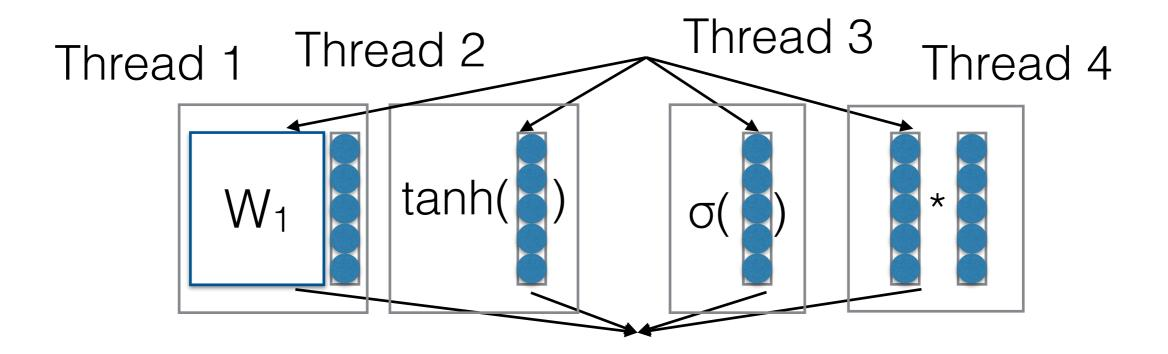
Within-operation Parallelism



- GPUs excel at this!
- Libraries like MKL implement this on CPU, but gains less striking.
- Thread management overhead is counter-productive when operations small.

Operation-wise Parallelism

 Split each operation into a different thread, or different GPU device



• **Difficulty:** How do we minimize dependencies and memory movement?

Example-wise Parallelism

Process each training example in a different thread or machine

this is an example

Thread 1

this is another example

Thread 2

this is the best example

Thread 3

no, i'm the best example

Thread 4

 Difficulty: How do we accumulate gradients and keep parameters fresh across machines?

GPU Training Tricks

GPUs vs. CPUs

CPU, like a motorcycle



Quick to start, top speed not shabby

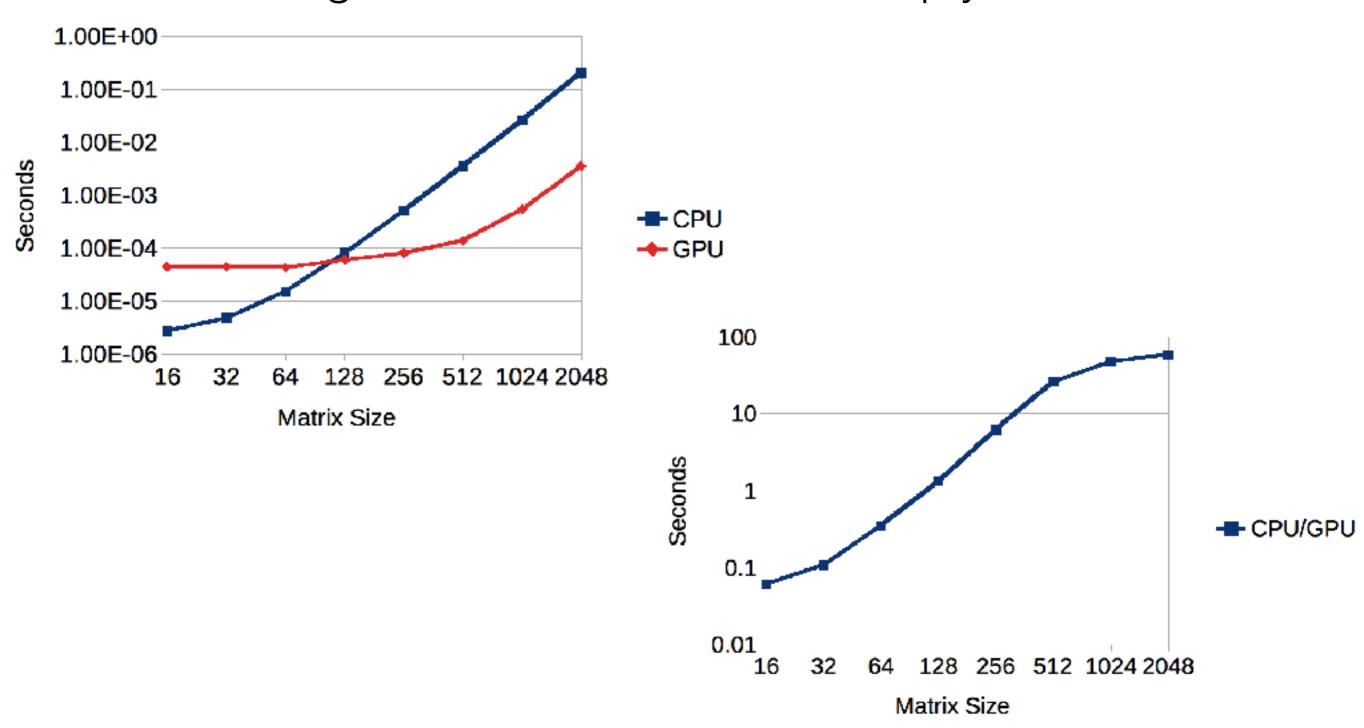
GPU, like an airplane



Takes forever to get off the ground, but super-fast once flying

A Simple Example

How long does a matrix-matrix multiply take?



Practically

- Use CPU for profiling, it's plenty fast (esp. DyNet) and you can run many more experiments
- For many applications, CPU is just as fast or faster than GPU:
 NLP analysis tasks with small or complicated data/networks
- You see big gains on GPU when you have:
 - Very big networks (or softmaxes with no approximation)
 - Do mini-batching
 - Optimize things properly

Speed Trick 1: Don't Repeat Operations

 Something that you can do once at the beginning of the sentence, don't do it for every word!

Bad

```
for x in words_in_sentence:
  vals.append( W * c + x )
```

Good

```
W_c = W * c
for x in words_in_sentence:
  vals.append( W c + x )
```

Speed Trick 2: Reduce # of Operations

 e.g. can you combine multiple matrix-vector multiplies into a single matrix-matrix multiply? Do so!

Bad

```
for x in words_in_sentence:
   vals.append( W * x )
val = dy.concatenate(vals)
```

Good

```
X = dy.concatenate_cols(words_in_sentence)
val = W * X
```

• (DyNet's auto-batching does this for you (sometimes))

Speed Trick 3: Reduce CPU-GPU Data Movement

- Try to avoid memory moves between CPU and GPU.
- When you do move memory, try to do it as early as possible (GPU operations are asynchronous)

Bad

```
for x in words_in_sentence:
    # input data for x
    # do processing
```

Good

```
# input data for whole sentence
for x in words_in_sentence:
    # do processing
```

What About Memory?

- Most GPUs only have up to 12GB, so memory is a major issue
- Minimize unnecessary operations, especially ones over big pieces of data
- If absolutely necessary, use multiple GPUs (but try to minimize memory movement)

Let's Try It!

slow-impl.py

Questions?